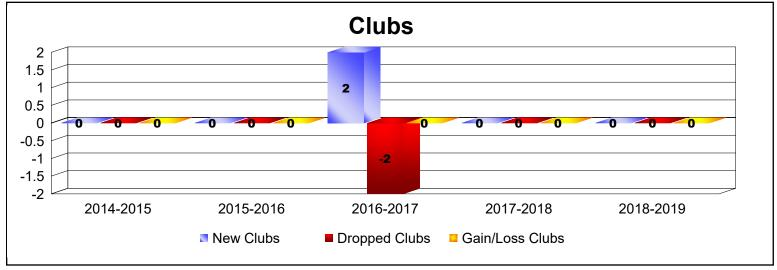
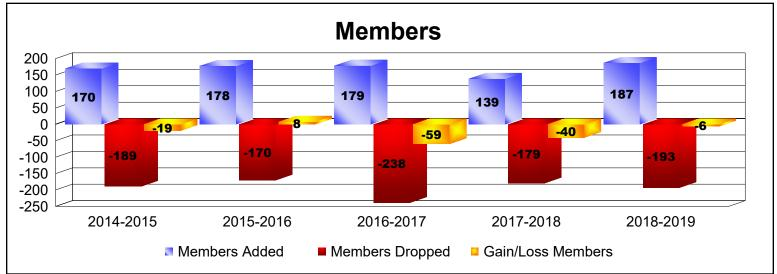
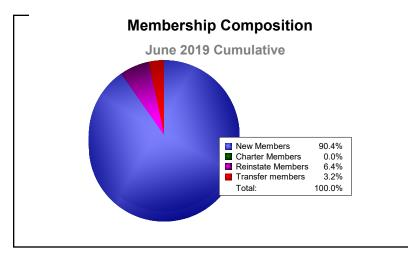
District 37

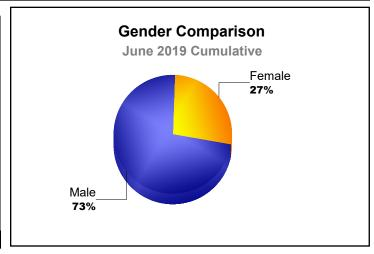
As of June 2019 Cumulative

Year	New Clubs	Dropped Clubs	Gain/ Loss Clubs	New Members	Charter Members	Reinstate Members	Transfer Members	Total Member Added	Total Members Dropped	Gain/ Loss Members
2014-2015	0	0	0	157	0	6	7	170	-189	-19
2015-2016	0	0	0	164	0	10	4	178	-170	8
2016-2017	2	-2	0	110	52	6	11	179	-238	-59
2017-2018	0	0	0	128	0	3	8	139	-179	-40
2018-2019	0	0	0	169	0	12	6	187	-193	-6
Average	0	0	0	146	10	7	7	171	-194	-23









MBR0065 Page 1 of 1 10/23/2019 1:29:21PM